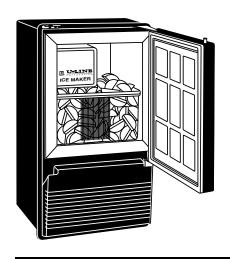
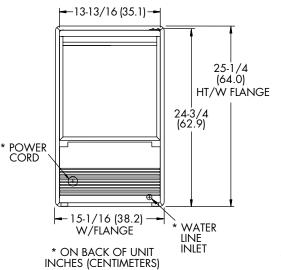
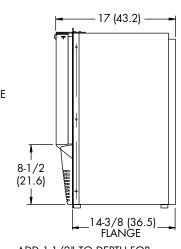


# ICE MAKER

#### **Model BI-95BTP**







ADD 1-1/2" TO DEPTH FOR WATER LINE CONNECTION

## FEATURES

## **BENEFITS**

1. High ice production

2. Requires no drain

3. Front vented for built-in installation

4. Conserves water

5. Conserves energy

Field reversible door with zero clearance door swing

7. Adjustable temperature control

8. 1/2 inch wide flange

9. Corrosive resistant components

**BENEFII3** 

Produces up to 23 lbs. of ice per day and stores 12 lbs.

Easy and inexpensive to install. Only needs 1/4 inch outside diameter

water line connection.

No need for extra fans, air space, or special venting to the outside of the

cabin. Do not obstruct front grille.

Only 2-3/4 gallons of water required to produce approximately 22 lbs. of ice.

Uses less electricity than a 75-watt light bulb.

Fits any location, easy access.

Permits adjustment of daily ice rate.

Surrounds front of cabinet for easy mounting in surrounding cabinets.

Hinges and fasteners are stainless steel to prevent corrosion.

#### ADDITIONAL FEATURES:

- Will accept flat or raised panel
- Panel size: H 13-15/32" X W 12-15/16"
- Travel pin keeps door securely closed
- See through, removable ice bucket
- Shipping weight: 65 lbs.
- Available in 110/115V 60 cycle or 220/230V 50/60 cycle

All specifications subject to change without notice.



8900 N. 55th Street Milwaukee, Wisconsin 53223 (414) 354-0300 FAX (414) 354-7905 www.u-line.com